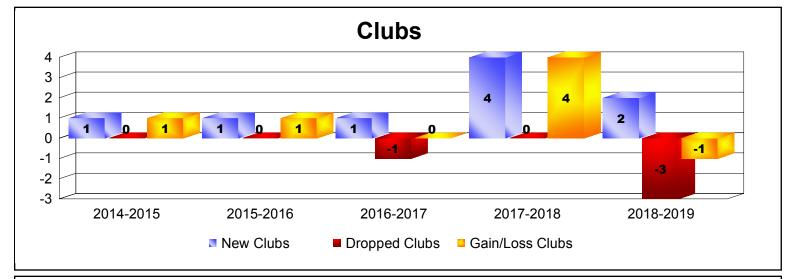
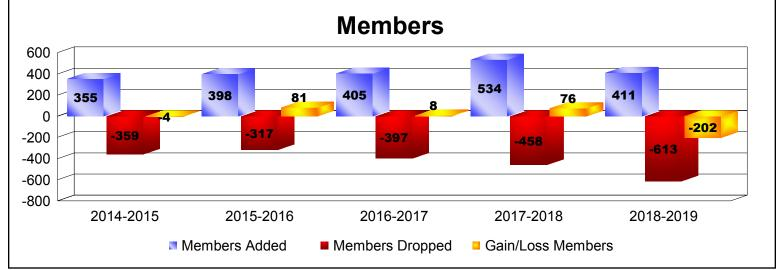
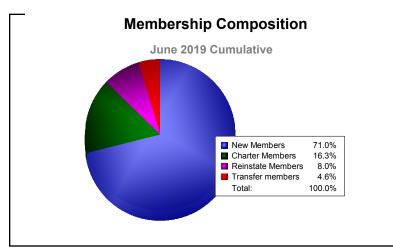
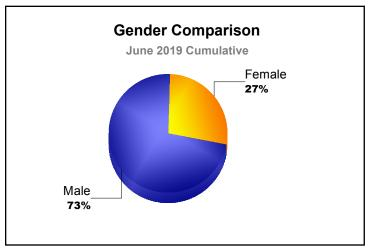
District 300D2 As of June 2019 Cumulative

Year	New Clubs	Dropped Clubs	Gain/ Loss Clubs	New Members	Charter Members	Reinstate Members	Transfer Members	Total Member Added	Total Members Dropped	Gain/ Loss Members
2014-2015	1	0	1	273	38	36	8	355	-359	-4
2015-2016	1	0	1	320	41	24	13	398	-317	81
2016-2017	1	-1	0	317	38	22	28	405	-397	8
2017-2018	4	0	4	365	140	10	19	534	-458	76
2018-2019	2	-3	-1	292	67	33	19	411	-613	-202
Average	2	-1	1	313	65	25	17	421	-429	-8









MBR0065 Page 1 of 1 10/3/2019 3:08:40PM